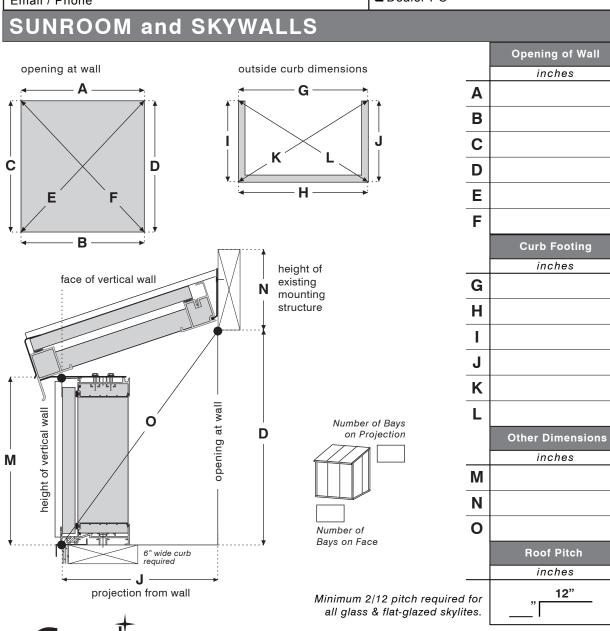
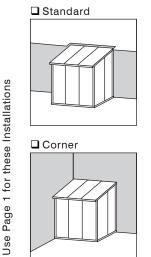
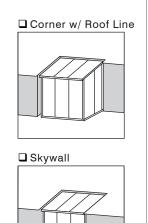
Dealer / Contact		Date
Email / Phone	☐ Quote Only ☐ Dealer PO	



# **Installation Situation**





#### **Vertical Glazing Type**

☐ Residential	□ Commercial Laminated or Polycarb. Glazing Required

2 for these Installations

Page

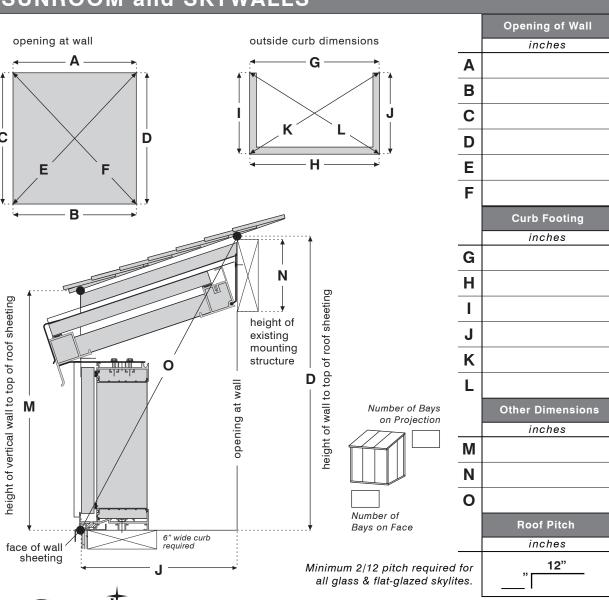
#### **Overhead Glazing Type**

□ Residential	□ Commercial Laminated or Polycarb. Glazing Required

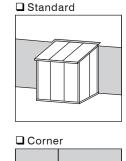


Dealer / Contact		Date
Email / Phone	□ Quote Only □ Dealer PO	

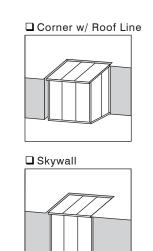
# **SUNROOM and SKYWALLS**



# **Installation Situation**



for these Installations Page Use



## **Vertical Glazing Type**

□ Residential	□ Commercial Laminated or Polycarb. Glazing Required

2 for these Installations

Page

Use

### **Overhead Glazing Type**

_



PAGE 2 OF 3

# **ADDITIONAL INFORMATION**

Use this space to sketch out and list the dimensions of any information not mentioned on the previous page. This could include such items as glaze-in-openers, windows, doors, obstructions, etc...

# Window Options Awning Glazing Available Only Single Hung Insulated Glass Casements **Door Options** Man Door

# Use this space to sketch out and list the dimensions of the curb and any finishing associated with the curb.

### Specific Wall Surface Make-Up

Specific Curb Make-Up

Use this space to sketch out and list the dimensions of the existing structure the sunroom or skywall will fasten to.

#### **Specific Notations**

Use this space to list critical items we should be aware of, such as: loading requirements, height restrictions, fall protection, and any other local requirements.

☐ Engineering Calculations Required

# Patio Slider French Door

#### **Opening Skylite Accessories**

☐ Pre-Wire Frame

■ Manual Opener

☐ Truth Chain Drive ■ White ■Bronze

☐ Pole

**□** 3'- 5' **□**6'-10'

☐ Solar Smart - Electric Opener Battery Powered, Solar Charged - No Wiring Required

PAGE 3 OF 3

☐ Hand Angle Drive

☐ Pole Straight Drive



Glazing Available Only

Glass

Insulated