# **SKIN SYSTEM ASSEMBLY, REQUIREMENTS & ORDER FORM**



## STRUCTURAL SUPPORTS

It is recommended that all rafter centers be no greater than 24" and mullions required every 8ft down the slope.

Slope Distances - Maximum slope distances of up to 24 feet can be obtained using stock multiwall sheet.

### SLOPE PITCHES OF 2/12 OR GREATER ARE REQUIRED!

This ensures proper drainage of water and prevents water from back-filling the cells which could cause condensation and the collection of debris.

## **ISOLATION BARRIER**

Should be used where the system contacts dissimilar metals.

#### PRESSURE BARS AND SNAP CAPS

REQUIRED on every rafter to protect against wind uploading and to prevent sheet sagging.

#### SYSTEM ANCHORING

Adequate fasteners and spacing should be maintained to ensure the system will remain in place and carry the anticipated loads.

#### FASTENERS

It is recommended that at least a  $#9 \times 1-1/2$ " self-sealing screw be used for the base extrusions and installed 1 per foot. Fasteners must be anchored through the base extrusions to the substructure to adequately accommodate snow and wind loads.

#### WEEP HOLES

In order to provide for internal drainage, 3/16" weep holes are required at points where mullions intersect the sill.

# **GLAZING TAPE**

 $1/16" \times 3/4"$  glazing tape should be used below the perimeter of each multiwall sheet and below #3919 perimeter cap, as required, on top of structured sheet.  $1/8" \times 1/2"$  glazing tape should be used under all pressure caps (#1004, #4009) taking into account both edge surfaces.

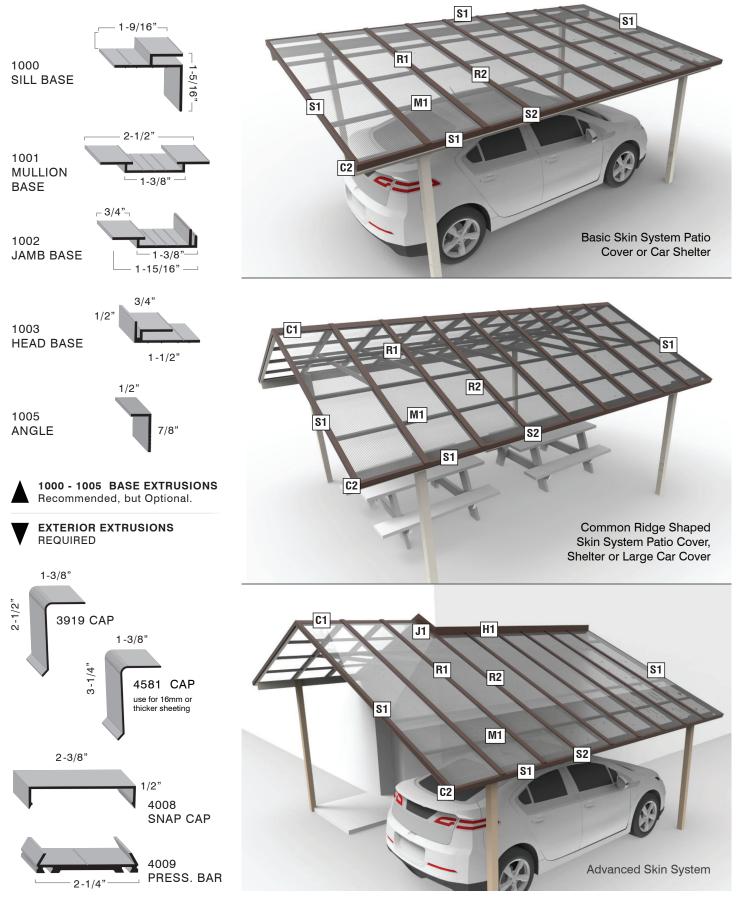
#### **UV PROTECTED MULTI-WALL STRUCTURED SHEETS**

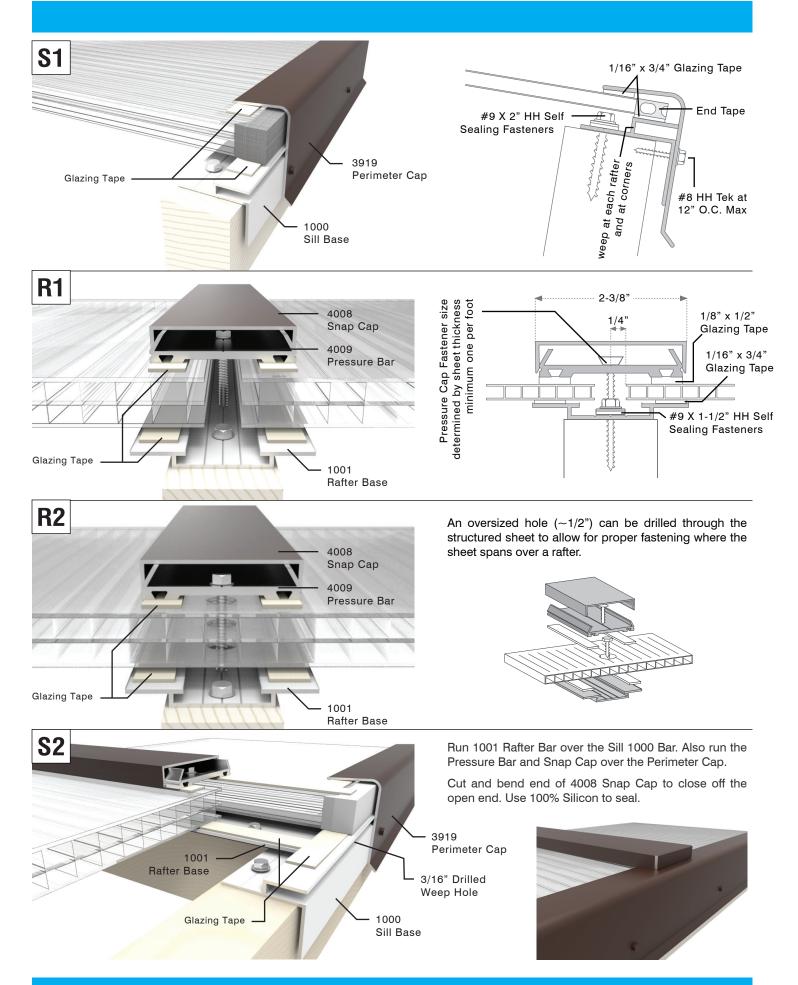
The polycarbonate multiwall sheets have a protective film applied to both sides that must be removed before installation. Also, the film's graphics indicate which side of the multiwall sheet contains the UV Protection; which must be installed facing upwards to prevent the sheet from degradation and yellowing.

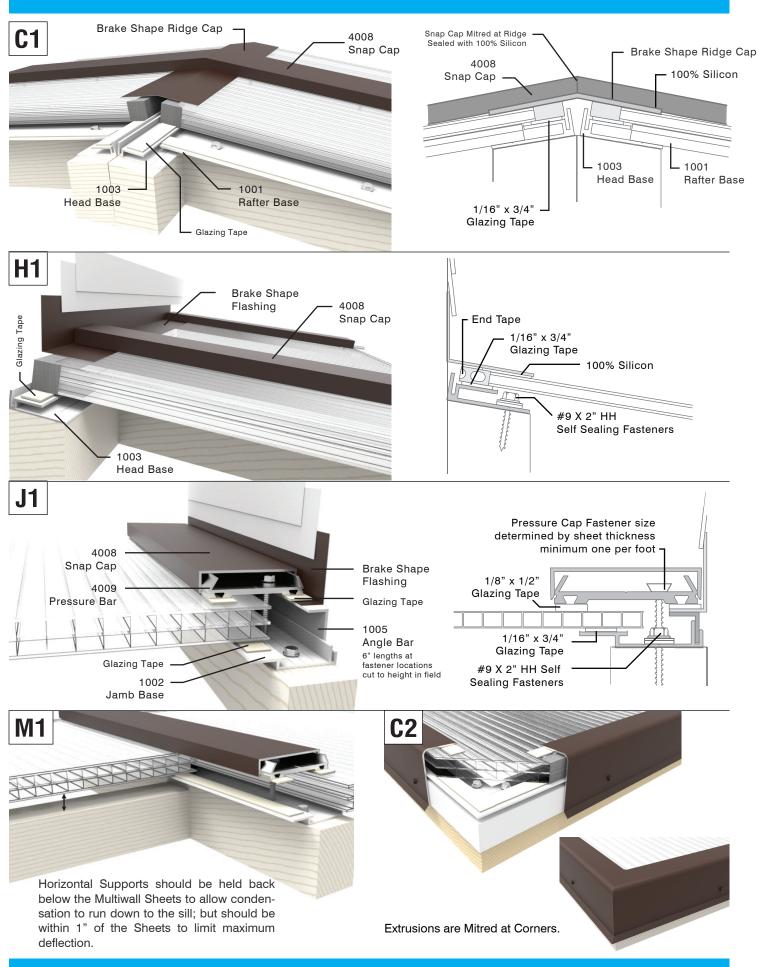




# **EXTRUSION DIMENSIONS**







Minimum 2/12 pitch required for all installations.

Dealer:			Date:		□ Quote Only □ Dealer PO		
Attn:		Phone:		Fa	IX:		
SKIN SYSTEM	A - PARTS	& PIECI	ES ORDER	FOR	Μ		
<b>S1</b> SILL / PERIMET			H1 HEAD AT				
Perimeter Cap	□ white □ bronze lengths: 18' juantity:	🗆 clear	A B LENGTH		white     Lengths limite     Item 1     in.		
Perimeter Cap	□ bronze □ clear lengths: 18' quantity:		HEAD FLASHING 0.050" Aluminum	A. Dimension B. Dimension C. Angle Quantity	in. in.	in. in.	in. in.
	color: white only lengths: 8'   12'   ' quantity:	16'   24'	<b>1003</b> Head E		color: v lengths: quantity:	vhite only 8'   12'	16' 24'
<b>R1</b> RAFTER PARTS	;		J1 JAMB	AT WALL	PARTS		
4008 Snap Cap			A		□ white		
	lengths: 8' 12' <sup>-</sup> quantity:	16' 24'	B LENGTH		Lengths limite	Item 2	Item 3
4009 Press. Bar	color: mill only lengths: 8' 12'	16'   24'	JAMB FLASHING 0.050" Aluminum	Length A. Dimension B. Dimension C. Angle Quantity	in. in.	in. in. in.	in. in. 
<b>1001</b> Rafter Base	color: white only lengths: 8'   12'   quantity:	16'   24'	1005 Angle		color: r lengths: 6 quantity:	-	
C1 RIDGE PARTS	white bronze Lengths limited to 10 ft maxi	imum.	Jamb		color: lengths: quantity:	white only 8'   12'	
C LENGTH	Item 1 Item 2 in. in.	Item 3 in.	MISC. ITEMS				
RIDGE CAP       A. Dimension         0.050" Aluminum       B. Dimension         C. Angle       Quantity	in. in.	in. in.		Breathable /4" Glazing T 1/2" Glazing	Гаре - 150 і	t. per roll	
Head Base	color: white only lengths: 8'   12'	16'   24'	#9 x 2" S	Screws w/ Se	eal Washer [🛛 bronze	•	
	quantity:			1-3/4" SS SI 0 x 3" SS SI		•	
Gratette				8-18 x 1/2"		- per 100	

skylites • suinrooms • railings Estimated Dealer Cost quote good for 30 days

Date:

Attn:

Phone:

Fax:

# **SKIN SYSTEM - MULTIWALL SHEETS ORDER FORM**

# MULTIWALL STOCK & CUSTOM SIZE SHEETS (polycarbonate)

		<b>.</b> .		Stock Sizes - Indicate Quantity			Custom Sizes			Dealer	
Item	Thickness	Color	Blown/Taped	4x8	4x12	4x16	4x24	Width	Length	QTY	Cost
1	□ 6 mm □ 10 mm □ 16 mm □ 25 mm	□ Clear □ Bronze □ Opal	□ Yes □ No								
2	□ 6 mm □ 10 mm □ 16 mm □ 25 mm	□ Clear □ Bronze □ Opal	❑ Yes ❑ No								
3	□ 6 mm □ 10 mm □ 16 mm □ 25 mm	□ Clear □ Bronze □ Opal	❑ Yes ❑ No								
4	□ 6 mm □ 10 mm □ 16 mm □ 25 mm	□ Clear □ Bronze □ Opal	❑ Yes ❑ No								
5	□ 6 mm □ 10 mm □ 16 mm □ 25 mm	□ Clear □ Bronze □ Opal	❑ Yes ❑ No								
6	□ 6 mm □ 10 mm □ 16 mm □ 25 mm	□ Clear □ Bronze □ Opal	❑ Yes ❑ No								
7	□ 6 mm □ 10 mm □ 16 mm □ 25 mm	□ Clear □ Bronze □ Opal	❑ Yes ❑ No								
8	□ 6 mm □ 10 mm □ 16 mm □ 25 mm	□ Clear □ Bronze □ Opal	❑ Yes ❑ No								
9	□ 6 mm □ 10 mm □ 16 mm □ 25 mm	□ Clear □ Bronze □ Opal	❑ Yes ❑ No								
10	□ 6 mm □ 10 mm □ 16 mm □ 25 mm	□ Clear □ Bronze □ Opal	□ Yes □ No								

CrystaLite Breathable End Tape should be used on both ends to prevent the build- up of debris while allowing moisture to escape.



